



# INTRODUCING THE NEXT IN THE X SERIES

Our vision from the start was to design and engineer our most advanced tracked excavator range ever.

The new JCB 13 tonne machine sits perfectly alongside its highly acclaimed 20 tonne big brother.

Our engineering teams have once again obsessed over every minute detail of this new world-class excavator and used the same quality materials and proven components.

The result is another machine in the X SERIES to be taken seriously.

Another machine to be trusted.

Anting Ben Ford.

LORD BAMFORD, CHAIRMAN, JCB



## **EXTREME STRENGTH**

It's taken 4 years of hydraulic, electronic and electrical development and thousands of hours of extreme endurance testing, to build you a machine that doesn't just look extremely strong, it is extremely strong.



#### **EXTREME STRENGTH**

#### Tested to extremes.

1 Whole machine shaker rig used to replicate 15,000 hours of tracking and vibration.

Our latest dig end which has been proven by machines across the globe.

Exhaustive testing on purpose built electronics and electric rigs to prove connections, layout and software.

- **2** 30,000 window and door operation tests completed to prove components quality.
- Hot and cold climate testing (55°C to -30°C) performed in controlled conditions and locations around the world.


#### **Exceptional build quality**

- A Proven undercarriage with fully-welded X frame construction for long-term durability with components supplied by industry-leading suppliers.
- Rigid upper frame, flat revolver side skirts and double skinned doors with new plated hinges provide greater strength.

Extremely robust fold back mechanism for cab mirror.

Finite Element Analysis ensures longer life for key components.











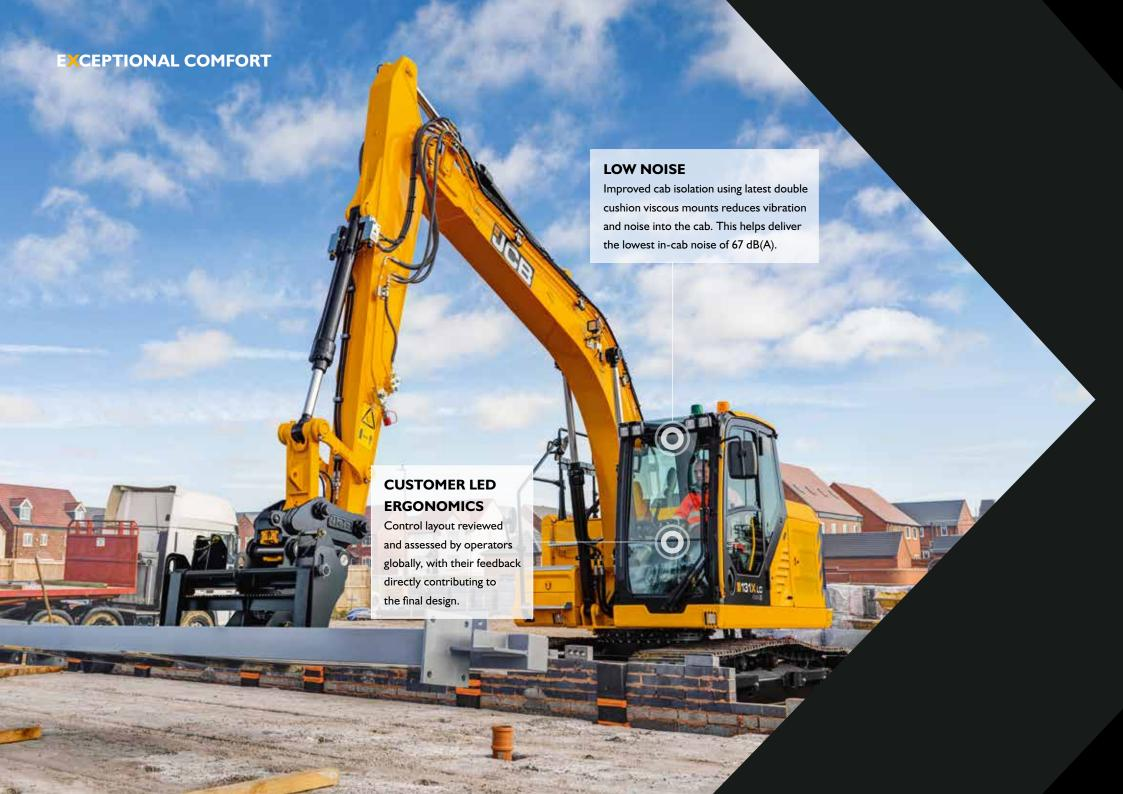




# EXCEPTIONAL COMFORT

We've used ergonomic design, automotive quality materials and engineering excellence to deliver exceptional comfort. And with ride comfort and the quietest cab in its class, there's enough to make even the most demanding operator extremely happy.





#### **EXCEPTIONAL COMFORT**

#### Best operator environment.


1 Spacious JCB CommandPlus cab with high quality injection moulded interior. Industry-leading Grammer seat with wide, adjustable arm rests that reclines 145°.

New track pedal design with T-bars as standard with non-slip coating and optimised ergonomics.

- Joystick and switch controls are mounted to pods which are suspended from the seat and move with the operator for optimum control and less fatigue.
- Powerful new HVAC, with 11 targeted vents for optimum performance in hot and cold environments. Climate control comes as standard.
- Industry standard isolator lever operation prevents accidental activation when exiting the cab.
- Spacious luggage tray behind operators seat with 3 independent 12V power supplies. Another handy storage space can be found at the back of the cab in the roof liner, including a hanger for the operator's helmet.
- The Bluetooth radio, fitted as standard, is fully integrated into the control screen.

Roof, front, rear and side window blinds comes as standard providing full cab coverage.















# EXCELLENT CONTROL

4 years of hydraulic development combined with proven Japanese components have delivered the very best balance of controllability and efficiency.





#### **EXCELLENT CONTROL**



#### **Effortless working.**

- 1 Proven Japanese hydraulics deliver precise and efficient control.
- ② Operator can select Auto-Stop and Auto-Idle depending on preference.
- Customisable proportional controls allow the operator to set their preference of speed and control of attachments.

Dozer option adds extra versatility.

Power boost button increases pressure by 9% for up to 9 seconds to provide extra tearout in tough conditions.

- 4 Tracking speed can be found on the joystick for on the move tracking change, whilst a convenience button lets you configure a range of functions such as radio mute, camera cycle, or front screen wash.
- **S**lew drive provides high torque on acceleration and braking for greater controllability and refinement.













# EXTREMELY EASY

Using latest ergonomic design and with the help of customer and operator feedback, the new 131X has been designed to have best-in-class ease of use when working in any application.







#### **EXTREMELY EASY**

#### Best-in-class ease of use.

1 Start-stop button for ease of start-up means the operator doesn't have to turn the key to start it back up again. The start sequence also allows you to start digging within 2 seconds.

An intuitive menu navigation can be configured into multiple languages to suit most operators.

- Pipework shut-off taps now added as standard with SAE fittings, to enable quick connection of attachments when taking a hydraulic option.
- Advanced tool select system improves attachment handling by monitoring pressure and flow. There is tool storage as standard for up to 10 tools.
- Easy quickhitch provides simplified operation with an override for removing large breakers or fork attachments.
- Factory ready option to facilitate easy fitment of 2D and 3D Topcon, Trimble, Leica GPS systems.
- The cab includes mounts as standard to allow guards to be fitted in the field and also includes flat front glass for easy replacement.















## EXPERIENCE GREATER PERFORMANCE

We've invested years of research and development and listened to thousands of customers like you to build a machine that's ready to perform in the most extreme conditions, on any job site.





#### **EXPERIENCE GREATER PERFORMANCE**

#### **Best-in-class productivity.**

- 1 Hydraulic pipes and hoses have a large diameter for increased productivity and efficiency. An innovative hydraulic regeneration system means oil is recycled across the cylinders for faster cycle times and reduced fuel consumption.
- Auto-stop and Auto-idle on the JCB's

  Dieselmax 430 TCA EU Stage V compliant engine
  provides fuel saving of up to 5%.
- For extra versatility, JCB offers a full list of auxiliary pipework options including hammer, merged pump flow, auxiliary, and low flow.
- Machine cooling in 55°C heat with air conditioning running has been achieved with a 15% larger hydraulic cooler for optimum airflow.
- The I3IX Stage V has no DEF requirement by using a DOC and DPF for the exhaust after treatment. Resulting in lower running costs.















# EXTRAORDINARY ATTENTION TO DETAIL

Building the new I3IX involved a huge investment in state-of-the-art automotive style production facilities. We introduced new tooling, EPD coating, robot welding and established new relationships with many industry-leading suppliers to bring you not just great excavators but exceptional ones.





#### **EXTRAORDINARY ATTENTION TO DETAIL**

#### World-class finish.

1 All components are painted in house using a state-of-the-art paint facility to deliver a high quality finish that's checked for paint adhesion and coverage.

All machines undergo 1,232 validation checks including an intense hot test focusing on vibration, pressure and heat to replicate real-life applications.


- Significantly reduced vented and open areas means inherently stronger bodywork and reduced painted edges.
- Doors are bolted directly to the house frame and remain rust-free due to a zinc coating on all wear faces. All fasteners have a zinc finish (Geomet) for improved corrosion resistance, a new bolt and washer design protects paint from damage.
- New recessed counterweight design protects the rear end and machine branding from impact damage.


#### World-class assembly.

- Robot welding of the dig end and undercarriage ensures consistent quality and accuracy.
- The slew ring mounting face is machined after manufacturing and welding to ensure a flat surface that reduces slewing noise.


















## EXTENDED SERVICE INTERVALS

The new 131X has been designed with greater productivity in mind and that means spending more time working and less time being serviced. Longer service intervals, quality parts and easy access to maintenance points all help to save you time and money.



#### **EXTENDED SERVICE INTERVALS**

#### Simple servicing.

- **1** Grouped greasing points make regular maintenance easier and quicker.
- 2 Standard refuelling pump with and without in-line fuel filter to protect the pump and engine.
- Ground level access to hour meter, HVAC filter, cab air filter and single fuse box. Optional LED convenience lighting for the service bay and upper structure.
- **4** Bolt-on handrails and mirrors for easy replacement if damaged.
- **5** 1,000 hour engine air filter life achieved using a standard fit system with Powercore Nanofilter technology.
- **6** Large single face cooling pack means more efficient cooling and easy access for cleaning.


















### **EXCEEDINGLY SAFE**

At JCB we take safety very seriously and we make sure this forms an important part of the design process. So whether you're an operator, service engineer or site worker, we make working safer.

#### Safer working.

- 1 The I3IX boasts anti-slip surfaces and comfortable, well positioned grab handles and an area free of tread plate dimples to allow for kneeling during servicing.
- E Flattest, safest operator access to the top of the machine with built in kick strips around the edges.
- Optional twin or 360° cameras helps operators operate safely.
- Operator safety is paramount to JCB and the optional dipper limiter can be configured through the display to avoid a cab strike.













### **EXTRA SUPPORT**

In a world of tough business decisions where the customer rightfully expects the very best in machine back up and a complete package of value added solutions, JCB delivers. Whatever you need and wherever you are, JCB's worldwide customer support is truly first-class.



#### Machine efficiency.

By providing information like idle time monitoring and fuel consumption, JCB LiveLink saves you money and improves productivity.

#### Machine reliability.

Accurate hours monitoring and service alerts improve maintenance planning and help rental companies with accurate charging. Technical alerts and maintenance history records help you manage your machines.

#### Machine monitoring.

Keep track of what your machine's been doing throughout the day with regular performance reports accessed via the LiveLink website.

#### Machine security.

LiveLink's real time geo-fencing alerts tell you when machines move out of predetermined zones.

Curfew alerts inform you of unauthorised usage.

JCB have a history of working with the police to recover stolen machines and tackle fuel theft.





#### **EXTRA SUPPORT**





- Our Technical Support Service provides instant access to factory expertise, day or night, while our Finance and Insurance teams are always on hand to provide fast, flexible, competitive quotes.
- The global network of JCB Parts Centres is another model of efficiency; with 18 regional bases, we can deliver around 95% of all parts anywhere in the world within 24 hours. Our genuine JCB parts are designed to work in perfect harmony with your machine for optimum performance and productivity.
- JCB offers comprehensive extended warranties as well as service-only or repair and maintenance contracts. Irrespective of what you opt for, our maintenance teams around the world charge competitive labour rates and offer non-obligation quotations as well as fast, efficient insurance repair work.

Note: JCB LIVELINK and JCB extended warranty packages may not be available in your region, so please check with your local dealer.









#### Our philosophy:

Looking after the planet we help to shape.

In a world that's increasingly under pressure from environmental degradation, finding innovative and sustainable solutions to our customers' needs and managing the resources that go into our products is more important than ever.



# Managing energy.

Our efforts to manage energy use in the UK are achieving excellent results – we've reduced energy consumption since 2013, and associated carbon emissions have fallen by 23% in the same period. This approach to energy management is certainly paying off. We've been Carbon Trust Standard certified since 2011, recognising continued improvements to energy efficiency over time.

# Making machines more efficient.

Since 2010, we've delivered fuel efficiency innovations across our range, the overall effect has been striking. Between 2010 and 2019, we've helped save approximately 2.5 billion litres of diesel fuel (enough to fill 1000 Olympic size swimming pools), and reduced our machines' CO2 emissions by 43%.

#### Our cleanest

# engine yet.

Whether it's our own JCB Dieselmax engine or 3rd party supplier, our brand new Stage V engine seamlessly integrates into the latest generation of machines.

We've designed all engines above 19kW with AutoStop, a fuel saving feature that shuts down the machine during inactive use, eliminating unwanted idle time and thus saving fuel.

As legislation drives all machines above 19kW towards fitting a Diesel Particulate Filter (DPF), we've designed our solution to provide a regeneration process without any performance interruption and, if required, a manual regeneration can be scheduled. All designed to maximise uptime.



# **Evolving** Engines.

Since 1999, our engines have evolved from Stage I emissions compliance through to our brand new Stage V engines, with great results. We now produce 98% less particulate matter (PM) and 97% less nitrogen oxides (NOx) than one produced in 1999, which is a huge step forward towards near zero emissions.

## Road to

#### Zero Emissions.

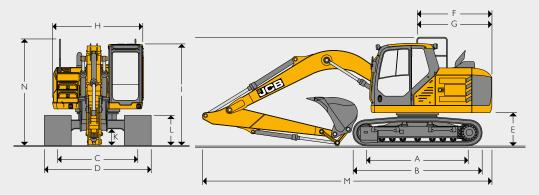
There is a new zero emissions sector emerging and it's emerging very quickly. It's for this reason we have put ourselves at the forefront of alternative power technologies and developed the first ever electric JCB mini excavator.

With urbanisation, machines are operating more closely to people as well as working underground, indoors, and noise and emission restrictive environments.





## STATIC DIMENSIONS



STA	FIC DIMENSIONS				
Мо	del			131X LC	
Α	Track length on ground	mm		2865	
В	Undercarriage overall length	mm		3590	
С	Track gauge	mm		1990	
D	Width over tracks (500 mm trackshoes)	mm		2490	
D	Width over tracks (600 mm trackshoes)	mm		2590	
D	Width over tracks (700 mm trackshoes)	mm		2690	
D	Width over tracks (850 mm trackshoes)	mm		2840	
Ε	Counterweight clearance	mm		905	
F	Tail length	mm		2103	
G	Tail swing radius	mm		2150	
Н	Width of upper superstructure	mm		2490	
1	Height over cab	mm		2866	
1	Height over cab (vandal guard – optional)	mm		3172	
1	Height over cab (FOPS guard)	mm		2965	
J	Height over grab rail	mm		3002	
Κ	Ground clearance	mm		425	
L	Track height	mm		811	
				Mono	
Dip	per lengths		2.5m	2.7m	3.0m
Μ	Transport length	mm	7659	7654	7604
Ν	Transport height	mm	3002	3209	3289

ENGINE	
Model	JCB Dieselmax 430 TCA EU Stage V Compliant
Туре	4-stroke, 4-cylinder in-line, common rail, direct injection, turbocharged and intercooled diesel
Rated power	55kW (74 hp) at 2200rpm (ISO 14396)
Piston displacement	3.0 Litres
Air filtration	Dry element with secondary safety element and in cab warning indicator
Starting system	24 volt
Batteries	2 x I2 volt
Alternator	24V 100A
Maximum torque	400Nm
Bore and stroke	92mm & 112mm

SWING SYSTEM	
Swing motor	Axial piston
Swing brake	Hydraulic braking plus automatic spring applied disc type parking brake
Swing torque	36.0 KNm
Swing speed	13.1 rpm
Swing gear	Large diameter, internally toothed fully sealed grease bath lubricated
Dipstick	Remote

TRACK DRIVE	
Туре	Fully hydrostatic, two speed with autoshift
Travel motors	Variable swash axial piston type, fully guarded within undercarriage frame
Final drive	Planetary reduction, bolt-on sprockets
Service brake	Hydraulic counter balance valve
Park brake	Disc type, spring applied, automatic hydraulic release
Gradeability	70% (35 deg) continuous
Travel speed	LC
	High – 6.6 km/h
	Low –3.8 km/h
Tractive effort	II6 kNm

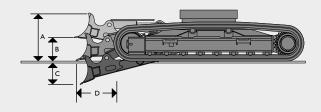
HYDRAULIC SYSTEM	
Pumps	
Main pumps	2 variable displacement axial piston type
Maximum flow	2 X 130 I/min
Servo pump	Gear type
Servo pump maximum flow	30 l/min
Control valve	
A combined four and five spool control valve with	auxiliary service spool as standard
Relief valve settings	
Boom/Arm/Bucket	314 bar
With power boost	343 bar
Swing circuit	279 bar
Travel circuit	343 bar
Pilot control	40 bar
Filtration	
In tank	105 micron, suction strainer
Main return line	10 micron, glass fibre element
Pilot drain line	10 micron, glass fibre element
Pilot line	10 micron, glass fibre element
Hydraulic hammer return	10 micron, reinforced microform element

	Quantity	Bore mm	Rod diameter mm
Boom	2	100	75
Arm	1	115	80
Bucket	I	95	70

Hydraulic cylinders

SERVICE CAPACITIES		
Fuel tank	Litres	260
Engine coolant	Litres	19.7
Engine oil	Litres	14
Swing reduction gear	Litres	2.2
Track reduction gear (each side)	Litres	3.5
Hydraulic system	Litres	126
Hydraulic tank	Litres	133

## OPTIONAL BLADE



Α	Blade height	mm	901
В	Blade lift above ground	mm	448
С	Blade cut below ground	mm	508
D	Blade forward of track	mm	412
	Dozer width – 500mm tracks	mm	2490
	Dozer width – 600mm tracks	mm	2610
	Dozer width – 700mm tracks	mm	2710
Add	litional machine weight with blade		
	500mm tracks	kg	806
	600mm tracks	kg	814
	700mm tracks	kg	821

SOUND LEVEL	
Sound level in cab according to ISO 6396	67 dB LpA
External sound level according to ISO 6395 and EU Directive 2000/14/EC	99 dB LwA

UNDERCARRIAGE				
Carriage options	LC – Long Carriage.			
Construction	Fully welded 'X' fram dirt relief holes under	, ·	lyguarding and sloping	sidemembers with
Recovery point	Front and rear.			
Track type	Sealed and lubricated			
Upper and lower rollers	Heat treated, sealed a	and lubricated.		
Track adjustment	Grease cylinder type			
Track idler	Sealed and lubricated	d, with spring cushion	ed recoil.	
Track shoe options	500mm	600mm	700mm	850mm
	•4■	•=	•	•
No. of upper rollers (per side)		:	2	
No. of lower rollers (per side)			7	
No. of track guides (per side)		2 op	tional	
No. of track shoes (per side)		4	4	

WEIGHTS AND GROUND BEARING PRESSURES										
Figures include standard 442kg bucket, operator, full fuel tank and 2.5m dipper.										
500mm shoes 600mm shoes 700mm shoes										
131 LC Monoboom										
Machine weight	kg	14388	14604	14819						
Ground bearing pressure	kg/cm²	0.50	0.42	0.37						

TRIPLE GROUSER ◆
GEOGRIP ▲
RUBBER SHOES ■

BUCKET AND ARM COMBINATION																							
Bucket options					GP E	Bucket						HD B	ucket			Ditch Ma	intenance			HD E	Bucket		
Bucket width	mm	450	600	700	800	900	1000	1250	1350	458	610	762	915	991	1219	1524	1836	600	700	800	1000	1200	130
Bucket capacity	m³	0.21	0.35	0.42	0.50	0.54	0.66	0.81	0.89	0.20	0.26	0.34	0.43	0.50	0.61	0.65	0.79	0.35	0.42	0.50	0.66	0.81	0.89
Bucket weight	kg	307	342	366	401	425	460	506	542	275	310	357	402	424	493	475	535	336	364	402	455	520	547
131X LC																							
2.5 m Quickhitch (No Quickhitch)																							
2.7 m Quickhitch (No Quickhitch)																							
3.0 m Quickhitch (No Quickhitch)									• (X)														• (>
131X LCD																							
2.5 m Quickhitch (No Quickhitch)																							■ (
2.7 m Quickhitch (No Quickhitch)																							<b>(</b> (
3.0 m Quickhitch (No Quickhitch)								<b>■</b> ( <b>●</b> )	• (•)														• (

 $\square$  = Suitable for general excavating materials up to 1800kg/m<sup>3</sup>.

■ = Suitable for grading and loading materials up to 1500kg/m³.

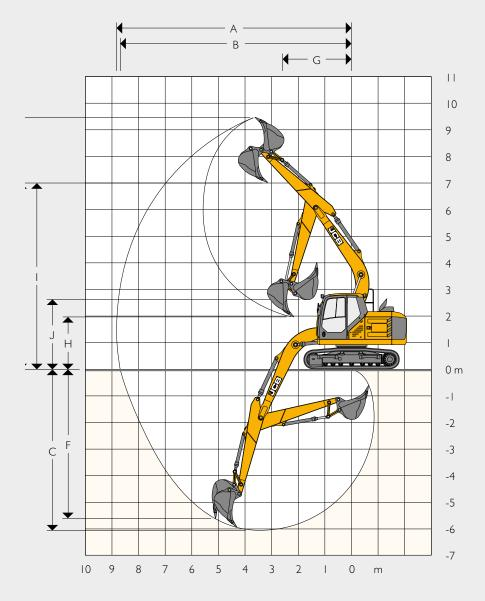
Suitable for light excavating materials up to 1200kg/m³.

X = Not recommended.

These recommendations are given as a guide based on typical operating conditions.

Please contact your distributor for the correct selection of buckets and attachments to suit the application.

WORKING RANGE – MONOBOOM 4.7M											
Dip	per length:		2.5m	2.7m	3.0m						
Α	Maximum digging reach	mm	8385	8564	8841						
В	Maximum digging reach (on ground)	mm	8240	8422	8704						
С	Maximum digging depth	mm	5564	5764	6063						
D	Maximum digging height	mm	9164	9288	9503						
Ε	Maximum dumping height	mm	6684	6806	7007						
F	Maximum vertical wall cut depth	mm	5098	5295	5592						
G	Minimum swing radius	mm	2212	2506	2575						
Н	Minimum dumping height	mm	2393	2267	1975						
1	Maximum swing height	mm	6707	6833	7034						
J	Minimum swing height	mm	3108	2922	2630						
Κ	Bucket struck radius	mm	1248	1248	1248						
L	Bucket rotation	degrees	182	182	182						
	Maximum dipper tearout	Kgf	6587	6445	5986						
	Maximum bucket tearout	Kgf	9432	9432	9432						



STANDARD/OPTIONAL EQUIPMENT	
ENGINE	
JCB, Stage V compliant, water cooled diesel turbocharged after cooled electronic 4 cylinder 3 litre engine.	•
Start pre-heat	•
One touch idle	•
Auto-idle function	•
Automatic engine shutdown	•
Fan guard	•
Heavy duty batteries	•
Fuel filter with sedimenter	•
Electronic engine control	•
Fuel cooler	•
Refuelling pump	•
Additional fuel filter with water separator	•
Reversing fan	+
SAFETY	
Side guard rails on upper structure and steps	•
Rear view camera	•
Battery Isolator	•
Key	•
Lockable fuel cap	•
Lockable hydraulic tank cap	•
Work lights (Level 1 – 2 revolving frame, 2 boom mounted)	•
Roll over protective structure (ROPS)	•
Travel alarm	•
Additional Light Options (Levels 2 & 3 available in halogen or LED)	+
White noise alarm	+
Cab Guard	+
Green beacon linked to seat belt	+
Fire extinguisher (Ikg Powder)	+
Vandal guards	+
Chevron counterweight	+
Rotating roof beacon	+
2 x counterweight beacons	+
Twin camera	+
360 degree camera	+
Full upper surrounding handrails	+
Arm limiter	+

CAB & INTERIOR	
Sound-insulated and 4 dual shock mounted cab	•
Opening front window and removable lower front window	•
Upper door sliding glass in 2 directions	•
Upper windscreen wiper	•
4 button joysticks	•
Travel pedals and T handle levers	•
2 foot rests	•
Immobiliser	+
Loudspeakers and connection for radio	•
Standard cab filtration	•
Electric dual tone horn	•
Interior cab light	•
3 x I2v sockets	•
7" colour monitor	•
Retractable 2" seatbelt	•
Fixed roof glass	•
Roof blind	•
Cool box	•
Cup holder	•
Climate Control	•
Rear window blind	•
3" seat belt	+
2" hi vis seat belt	+
3" hi vis seat belt	+
Front blind	•
Side window blind	•
Bluetooth radio (Linked to pod controls and screen)	•
Carbon air filter	+
Deluxe seat: Heated, adjustable air suspension seat with adjustable headrest.	•
Super deluxe seat: Heated and air ventilation, adjustable air suspension seat with adjustable head rest and electric lumbar support	+
Rain guard visor	+
Dual front wiper	+
UNDERCARRIAGE	
Greased and sealed track links	•
Twin track guards	+
600, 700, 800, 850mm triple grouser shoe	+
500, 600, 700 dozer	+

HYDRAULIC SYSTEM	
Bucket regeneration	•
One touch power boost	•
Cushion control	•
Cylinder cushioning and contamination seals	•
2 speed track motors	•
Oil cooler	•
10 attachment settings through the display	•
High, merged, medium and low flow options (shut off taps as standard)	+
Advanced tool select to control flow and pressure	+
Proportional control joystick sliders with electronic foot pedal	+
Bio oil	+
Panolin oil	+
Quickhitch pipework	+
Hydraulic quickhitch	+
ISO/SAE change over	+
SAE to BSP converters on high flow auxiliary pipework	+
Quick release couplings	+
Hose burst check valves (Boom, Arm)	+
Twin HBCV For bucket cylinder	+
Auxiliary vent to tank	+
Attachment case drain	+
DIG END	
Grouped greasing	•
Auto greasing	+
Dippers 2.5m, 2.7m, 3.0m	+
HD dipper 2.5m, 3.0m	+
Lifting hook tipping link	+
Lifting shackle tipping link	+
Bucket ram guard	+
Guards for boom mounted lights	+
OTHER	
Ground level visible hour meter	•
Large toolbox	•
Livelink telematics	•
Wide core radiators	+
HD slew bearing seal	+
10mm heavy duty plates for upper and lower structure	+
Flyscreen (Cooling Pack + Condenser)	+
Guards for work lights	+
Service bay & access lighting	+
GPS systems	+

STANDARD • OPTIONAL +

LIFT CAPACITIES - DIPF	LIFT CAPACITIES – DIPPER LENGTH: 2.5M, MONOBOOM: 4.7M, TRACKSHOES: 500MM, NO BUCKET													
Reach	3	m	4m		5	5m		6m		Capacity at Max. Reach				
						<u></u>		<u>I</u>						
Load Point Height	kg	kg	kg	kg	kg	kg	kg	kg	kg	kg	mm			
6m			2776*	2776*	2975*	2975*			2230*	2230*	5539			
4.5m			3173*	3173*	3086*	3086*	3071*	2520	2065*	2065*	6484			
3m	5341*	5341*	4192*	4192*	3628*	3218	3322*	2441	2049*	1912	6984			
1.5m	7036*	6272	5387*	4138	4306*	3022	3194	2332	2147*	1802	7137			
0m	6455*	5975	5286	3914	4145	2877	3453	2243	2383*	1829	6965			
– 1.5m	8294*	5946	5366	3844	4238	2819	3454	2213	2865*	2024	6442			
– 3m	7287*	6056	5598*	3898	3757	2866			3251	2564	5468			

LIFT CAPACITIES - DIPI	LIFT CAPACITIES – DIPPER LENGTH: 2.7M, MONOBOOM: 4.7M, TRACKSHOES: 500MM, NO BUCKET													
Reach	3m		4	m	5m		6m			1				
		1				4	===	1						
Load Point Height	kg	kg	kg	kg	kg	kg	kg	kg	kg	kg	mm			
6m					2779*	2779*			2329*	2329*	5770			
4.5m			2959*	2959*	2926*	2926*	2924*	2528	2173*	2095	6680			
3m	4964*	4964*	3979*	3979*	3479*	3226	3202*	2440	2164*	1828	7167			
1.5m	7347*	6316	5205*	4148	4180*	3020	3110	2324	2267*	1724	7316			
0m	6618*	5950	5195	3897	4072	2860	3397	2226	2510*	1745	7148			
– 1.5m	8335*	5890	5353	3808	4220	2790	3452	2184	2581	1918	6640			
– 3m	7459*	5984	5698*	3848	3850	2821			3164	2390	5700			

LIFT CAPACITIES - DIPPER LENGTH: 3.0M, MONOBOOM: 4.7M, TRACKSHOES: 500MM, NO BUCKET													
Reach	3r	m	4	m	5	m	6	6m		Capacity at Max. Reach			
										1			
Load Point Height	kg	mm											
6m					2515*	2515*	2376*	2376*	2038*	2038*	6121		
4.5m			2650*	2650*	2701*	2701*	2728*	2555	1913*	1913*	6985		
3m	4421*	4421*	3673*	3673*	3271*	3259	3038*	2458	1907*	1719	7451		
1.5m	6885*	6425	4945*	4193	4005*	3040	2995	2331	1995*	1624	7594		
0m	7085*	5961	5876*	3904	3974	2861	3322	2221	2196*	1639	7434		
– 1.5m	8386*	5847	5336	3785	4196	2770	3447	2163	2232	1785	6947		
– 3m	7705*	5912	5033	3800	3963	2780	3089	2196	2968	2173	6055		



Lift capacity front and rear.

Notes:
1. Lifting capacities are based on ISO 10567, that is: 75% of minimum tipping load or 87% of hydraulic lift capacity, whichever is the less. Lifting capacities marked\* are based on hydraulic capacity.
2. Lift capacities assume that the machine is on firm, level ground.
3. Lift capacities may be limited by local regulations. Please refer to your dealer.

LIFT CAPACITIES - DIPF	LIFT CAPACITIES - DIPPER LENGTH: 2.5M, MONOBOOM: 4.7M, TRACKSHOES: 500MM, NO BUCKET													
Reach	3m		41	m	5	m	6	6m		Capacity at Max. Reach				
Load Point Height	kg	kg	kg	kg	kg	kg	kg	kg	kg	kg	mm			
6m			2776*	2776*	2975*	2975*			2230*	2230*	5539			
4.5m			3173*	3173*	3086*	3086*	3071*	2647	2065*	2065*	6484			
3m	5341*	5341*	4192*	4192*	3628*	3377	3322*	2568	2049*	2018	6984			
1.5m	7036*	6597	5387*	4352	4306*	3182	3194	2458	2147*	1906	7137			
0m	6455*	6299	5286	4126	4145	3037	3453	2371	2383*	1936	6965			
– 1.5m	8294*	6270	5366	4058	4238	2978	3454	2340	2865*	2141	6442			
– 3m	7287*	6380	5598*	4112	3757	3026			3251	2706	5468			

LIFT CAPACITIES - DIPPER LENGTH: 2.7M, MONOBOOM: 4.7M, TRACKSHOES: 500MM, NO BUCKET													
Reach	3m		4	m	5	5m		6m		Capacity at Max. Reach			
Load Point Height	kg	kg	kg	kg	mm								
6m					2779*	2779*			2329*	2329*	5770		
4.5m			2959*	2959*	2926*	2926*	2924*	2655	2173*	2173*	6680		
3m	4964*	4964*	3979*	3979*	3479*	3386	3202*	2568	2164*	1930	7167		
1.5m	7347*	6640	5205*	4362	4180*	3179	3110	2450	2267*	1824	7316		
0m	6618*	6274	5195	4111	4072	3020	3397	2353	2164	1848	7148		
– 1.5m	8335*	6214	5353	4022	4220	2950	3452	2312	2581	2031	6640		
– 3m	7459*	6308	5698*	4061	3850	2980			3164	2524	5700		

LIFT CAPACITIES – DIPPER LENGTH: 3.0M, MONOBOOM: 4.7M, TRACKSHOES: 500MM, NO BUCKET  131X LCD MONO													
Reach	3m		4m		5	5m		6m		Capacity at Max. Reach			
						<del>1</del>		-					
Load Point Height	kg	kg	kg	kg	kg	kg	kg	kg	kg	kg	mm		
6m					2515*	2515*	2376*	2376*	2038*	2038*	6121		
4.5m			2650*	2650*	2701*	2701*	2728*	2682	1913*	1913*	6985		
3m	4421*	4421*	3673*	3673*	3271*	3271*	3038*	2585	1907*	1817	7451		
1.5m	6885*	6749	4945*	4407	4005*	3199	2995	2458	1995*	1720	7594		
0m	7085*	6285	5066	4118	3974	3020	3322	2348	2196*	1737	7434		
– 1.5m	8386*	6171	5336	3999	4196	2930	3447	2290	2232	1892	6947		
– 3m	7705*	6236	5033	4014	3963	2938	3089	2323	2968	2299	6055		



Lift capacity front and rear.

Notes:
1. Lifting capacities are based on ISO 10567, that is: 75% of minimum tipping load or 87% of hydraulic lift capacity, whichever is the less. Lifting capacities marked\* are based on hydraulic capacity.

2. Lift capacities assume that the machine is on firm, level ground.

3. Lift capacities may be limited by local regulations. Please refer to your dealer.







Your nearest JCB dealer

JCB Sales Limited, Rocester, Staffordshire, United Kingdom ST14 5JP.
Tel: +44 (0)1889 590312 Email: salesinfo@jcb.com
Download the very latest information on this product range at: www.jcb.com

©2015 JCB Sales. All rights reserved. No part of this publication may be reproduced, stored in a retrieval system, or transmitted in any form or by any other means, electronic, mechanical, photocopying or otherwise, without prior permission from JCB Sales. All references in this publication to operating weights, sizes, capacities and other performance measurements are provided for guidance only and may vary dependant upon the exact specification of machine. They should not therefore be relied upon in relation to suitability for a particular application. Guidance and advice should always be sought from your JCB Dealer. JCB reserves the right to change specifications without notice. Illustrations and specifications shown may include optional equipment and accessories. The JCB logo is a registered trademark of JC Bamford Excavators Ltd.

